Vol. 43, No. 3-4

Warszawa 1993

JEAN P. VIDIER, DIDIER MARCHAND, ALAIN BONNOT & DOMINIQUE FORTWENGLER

The Callovian and Oxfordian of the Boulonnais area in northern France: new biostratigraphic data

ABSTRACT: New exposures north of Marquise (Boulonnais, France) of "Montaubert Clays" (Upper Callovian) and "Coquillot Clays" (Lower Oxfordian) allowed to describe precisely: (i) detailed lithological succession of these formations; and for the first time: (ii) succession of ammonite faunas; (iii) succession of biohorizons. These outstanding sections indicate that all deposits from the Late Callovian to the Lower Oxfordian (Mariae Zone) of Western Europe can now be correlated at the horizon scale.

INTRODUCTION

Late Callovian and Lower Oxfordian deposits are often absent in Western Europe. Where they do occur they are always thin (rarely more than about 10 m thick). They are either marly sediments containing crushed fossils or clays featuring pyritic fossils. The only known exception occurring as an outcrop is the "Terres Noires" series in the basin of south-eastern France where deposits of this period can be over 300 m thick. Lengthy studies of the succession of ammonite faunas of this region, along with data collected *in situ* on the Isle of Skye (Scotland) either by TURNER (1966, 1970) or by MARCHAND (1986), mainly in the Praecordatum subzone, resulted in establishing of six new biohorizons for the Mariae Zone alone (Fortwengler & MARCHAND 1994).

The sections at Uzelot, 3 km north of Marquise (Boulonnais) fill the gap in data between these two regions (see Text-fig. 1). It is a clay series with a wealth of small pyritic fossils but is often interspersed by more carbonate beds containing larger ammonites so a link can be made between the pyritic ammonites, which are always small, and the larger-diametered ones.

The detailed biostratigraphy is mainly based on the Cardioceratinae. However, the study of a few rare species that have a limited vertical range and the detailed analysis of changes in the faunal spectra have confirmed chronostratigraphic divisions deduced from the study of the Cardioceratinae.

LITHOLOGY OF THE UZELOT SECTIONS

Les marnes de Belle (The "Belle Marls")

These are only exposed in section No 2 (see Text-fig. 2). This formation is represented here by 20 cm of sandy clay with ferruginous nodules succeeded by a bed of ferruginous onlite pebbles and rolled fossils and then by 10 cm of purplish clay with plant debris.

Les argiles de Montaubert (The "Montaubert Clays")

This formation consists of a 9 m thick alternating pattern of very fine bioclastic clay beds which become increasingly carbonate as one moves upwards. The first three meters are almost azoic although crocodilian remains have been found at around 1 m from the base. Above, the fauna is scarce and represented by a few bivalves and brachiopods; cephalopods, which only appear at+4 m, remain rare throughout except in the top part of the clays where a small fauna of ammonites, largely dominated by Kosmoceratinae, was collected under a perforated surface colonized by bivalves (*Gryphaea*) and brachiopods.

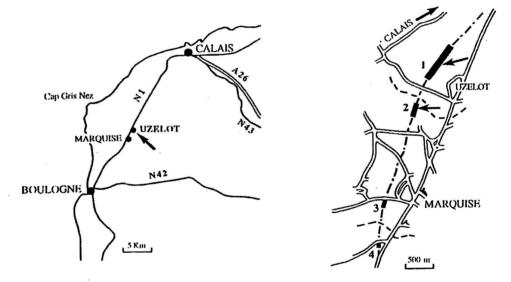


Fig. 1. Geographic situation of the studied area near Uzelot in Boulonnais

Section 1: Upper part of "Argiles de Montaubert" and "Argiles de Coquillot"; Section 2: "Argiles de Montaubert"

The "Montaubert Clays" finish with two beds of marly limestone (beds 10 and 20) which are rich in carbonate fossils with a black patina, separated by a thin clay band that bears few fossils. These two beds were called "Calcaires marneux fissiles du Waast" by PELLAT (1878).

Les argiles du Coquillot (The "Coquillot Clays")

This formation is visible over about 11 m and corresponds to a clay series rich in pyrilic fossils interspersed by marly limestome beds (intervals are named as IT, and marly limestone as beds).

The formation starts with 180 cm of clay (IT 20-30) which form a three-fold subdivision. At the base is a thin band (30 cm) of black plastic clay that is rich in crushed and often incomplete fossils (beds 21/22). The next 50 cm above (beds 23/24), not so black, contain numerous Avicula

and the first numerous pyritic fossils. The last meter of clay (beds 25/27) has yielded many pyritic ammonites but also belemnites, bivalves (Gryphaea) and abundant plant remains.

The first bed (No 30) is thin (10 cm) and yields a similar fauna. It is overlain by 50 cm of clay (IT 30-40) with few bioturbations; in this level, the authors found some pyritic ammonites of large diameter (more than 40 cm).

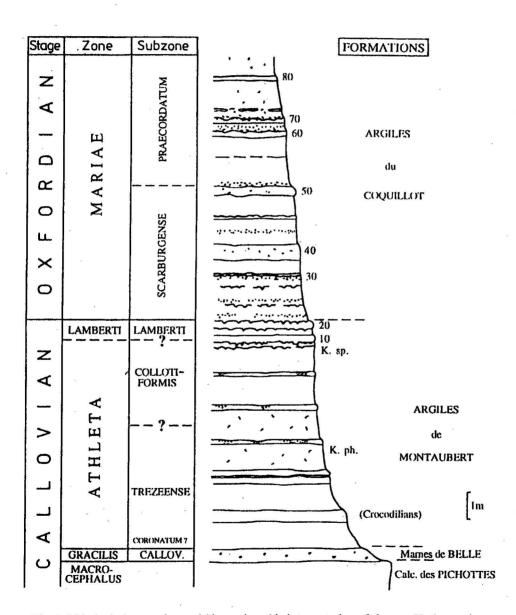


Fig. 2. Lithological succession and biostratigraphic interpretation of the two Uzelot sections 10 to 80: Number of marly limestones interbedded in clays

K. ph. — Kosmoceras phaeinum BUCKMAN (Athleta Zone, lower part of the Trezeense Subzone); K. sp. — Kosmoceras sp. The second bed (No 40) which is thicker (40 to 60 cm) and more carbonate, yields a poor fauna. It is overlain by 2 m of clay (IT 40-50) which are rich in pyritic ammonites. Around the middle of this level (+ 110 cm) lies a more indurated level (10 cm) showing signs of bioturbation with abundant brachiopods (*Thurmanella*) on the surface.

The third bed (No 50) is pinkish, thinner (40 cm) and rich in fauna that is variably pyritized (ammonites, bivalves, *Thurmanella*). Above it lie 2 m of clay (IT 50-60) which is rich in pyritic ammonites. Once again, towards the center of the level (+ 110 cm) lies a slightly more indurated level (10 cm) featuring numerous *Thurmanella*.

The fourth bed (No 60) is a thin one (20 cm) and ammonites are fairly scarce. It is overlain by 40 cm of clay (*IT* 60-70) which is fairly rich in pyritic ammonites. There are large ammonites and belemnites whose rostra can exceed 20 cm in length; abundant lignitic debris appear at this level. This is interpreted as a sudden continental signal, probably associated with a discontinuity, as recorded by the ammonite fauna.

The fifth bed (No 70) is thin (20 cm) and has sparse fauna. The overlying clays (IT 70-80), which are 140 cm thick, are rich in belemnites at the base and have yielded numerous pyritic ammonites but also larger specimens (more than 20 cm).

The final carbonate bed that is visible (No 80) is no more than 20 cm thick and forms a poor outcrop (part of section affected by plant life).

BIOSTRATIGRAPHY AND AMMONITE FAUNAS

Bed 10

This bed is characterized by its wealth in ammonites. From a sample of 271 individuals, the Cardioceratinae (genus *Quenstedtoceras*) and the Hecticoceratinae dominate (41.6% and 31.4%), with the Kosmoceratinae (11.4%) and the Perisphinctidae (11.8%) making up virtually all the remaining fauna.

The species Q. lamberti (SOWERBY) is, as ever, chiefly represented by the thin morph (morph lamberti). It should be noted that this population already includes individuals that cannot be distinguished from C. paucicostatum LANGE. Among the Hecticoceratinae, the species H. paulovi DE TYST and H. punctatum (STAHL) occur most frequently; among the Perisphinctidae, species such as O. (Poculisphinctes) poculum (LECKENBY) or O. gr. orion (OPPEL) always occur.

All of these species, associated with *K. duncani* (SOWERBY) and *K. spinosum* (D'ORBIGNY) mark the top part of the Lamberti Zone (Lamberti Subzone, Lamberti horizon). Compared with the Swabian Jura studied by DIETL, this level would seem to be the equivalent of the marl level that is found above the "Schwarzen Knollen Bank".

Bed 20

This bed is also characterized by the wealth of ammonites it contains. Out of a sample of 429 individuals, the Cardioceratinae (genus *Cardioceras*) dominate by far (61.1%); in contrast the Hecticoceratinae are less abundant (13.1%) while the Perisphinctidae account for 14.7% of individuals. The Aspidoceratinae (genus *Euaspidoceras*) become fairly numerous (9.1%) and the genus *Microsphinctes* appears (1.7%). The Taramelliceratinae are absent and the Kosmoceratinae have disappeared.

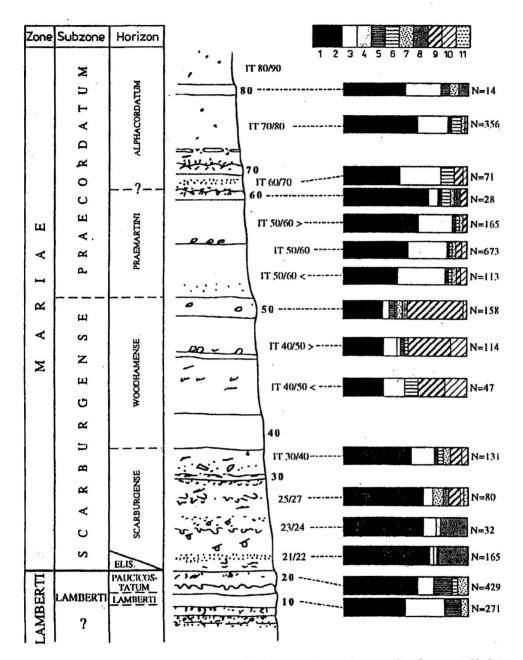


Fig. 3. Lithological succession, biostratigraphic interpretation and ammonites faunas at Uzelot (section 1)

1 — Cardioceratinae, 2 — Kosmoceratinae, 3 — Hecticoceratinae, 4 — Fehlmanites and Eochetoceras, 5 — Perisphinctidae, 6 — Mirosphinctes, 7 — Euaspidoceratinae, 8 — Peltoceratinae, 9 — Taramelliceratinae, 10 — Creniceras, 11 — ?Lissoceras The Cardioceratinae are dominated by the species C. paucicostatum LANGE and the "lamberti" variants are rare. The thin morph is still very common; medium to thick morph individuals are found but are indistinguishable from those of the underlying bed 10. In comparison with the cardioceratid fauna of the "La Guerche" deposits (DEBRANDT-PASSARD & al. 1978), those of Uzelot would seem to be slightly more evolved if all ecophenotypic variations are rejected.

Within this fauna the following two facts are noteworthy: (i) the last Pseudoperisphinctinae are contemporaneous with C. paucicostatum LANGE; (ii) the Hecticoceratinae still have Callovian morphologies with numerous thick but not sharp, broad ribbed variants; the characteristic forms of the Elisabethae horizon (first horizon of the Oxfordian) are absent.

The fauna as a whole therefore points to the Paucicostatum horizon, as redefined by Fortwengler & Marchand (1994), *i.e.* the final Callovian horizon.

Interval IT 20-30

The marl unit that lies between beds 20 and 30 may be subdivided into three levels on the basis of its lithology and fauna.

Levels 21/22

These are plastic clays rich in crushed non-pyritic fossils that are incomplete. The fauna (N=165) is dominated by the Cardioceratinae (70.9%) and the Aspidoceratidae (genus *Peltoceratoides* 22.4%). The Hecticoceratinae are rare (genus *Hecticoceras* 4.3%, *Eochetoceras* and *Fehlmanites* 1.8%) as are the Perisphinctidae (0.6%).


PLATE 1

Ammonites from the Uzelot section; Collection I.S.T., Dijon


All photos in natural size, unless otherwise stated

- 1 ?Alligaticeras sp.; bed 20; Upper Callovian, Lamberti Zone, Lamberti Subzone, Paucicostatum horizon
- 2 Cardioceras paucicostatum LANGE (M?); bed 20, age as above
- 3 Cardioceras cf. scarburgense (Y. & B.) (m) in WRIGHT, Pl. 18, Fig. 4; IT 20/30, levels 22/23; Lower Oxfordian, Mariae Zone, Scarburgense Subzone, Scarburgense horizon
- 4 --- Eochetoceras coelatum (Coquand) (m); IT 20/30, level 22; age as above; taken ×2
- 5 Peltoceratoides athletoides (LAHUSEN); in LAHUSEN, Pl. 10, Fig. 6; IT 20/30, levels 23/24; age as above
- 6 Peltoceratoides arduennense (D'ORBIGNY); in LAHUSEN, Pl. 7, Fig 3; IT 20/30, levels 23/24; age as above
- 7 Cardioceras scarburgense (Y. & B.); IT 20/30, levels 25/27; age as above
- 8 Cardioceras cf. scarburgense (Y. & B.); IT 30/40, upper part of Scarburgense horizon
- 9 Cardioceras cf. scarburgense (Y. & B.); in LEBERT & MARCHAND (1982, Pl. 1, Fig. 2); IT 30/40, age as above
- 10 Hecticoceras kautzschi NosrLING; IT 30/40, age as above
- 11 Hecticoceras cf. bonarellii DE LORIOL; IT 30/40, age as above
- 12 Mirosphinetes bonjouri (DE LORIOL); IT 40/50; Lower Oxfordian, Mariae Zone, Scarburgense Subzone, lower part of Woodhamense horizon; taken ×2
- 13 Taramelliceras aff. richei (DE LORIOL); in DE LORIOL (1900); IT 40/50, age as above; taken ×2
- 14 --- Taramelliceras cf. dupasquieri (DE LORIOL); IT 40/50 (upper part), age as above; taken ×2
- 15 Cardioceras woodhamense ARKELL; IT 40/50, age as above
- 16 Cardioceras woodhamense ARKELL; IT 40/50 (upper part), age as above
- 17 Cardioceras woodhamense ARKELL; thick specimen; IT 40/50 (upper part), age as above

ACTA GEOLOGICA POLONICA, VOL. 43



ACTA GEOLOGICA POLONICA, VOL. 43



Levels 23/24

These levels contain fairly numerous Avicula associated with fairly numerous pyritic ammonites (N=32). The faunal composition is similar to that of levels 21/22.

Levels 25/27

Ammonites (N = 80) are still dominated by the Cardioceratinae (68.8%). However, the composition of associated fauna is different: *Peltoceratoides* are now rare (3.8%) while *Euaspidoceras* reappears (7.5%); the Taramelliceratinae, which were absent hereto, now become abundant (11.2%). The Perisphinctidae are absent.

The fauna of the interval IT 20-30 is, on the whole, characteristic of the Scarburgense horizon through: (i) the appearance of *Eochetoceras* (Eochetoceras) coelatum (COQUAND) which is unknown in the Elizabethae horizon; (ii) the mid-flank bifurcation point of the ribs in *Peltoceratoides*; (iii) the presence of the Cardioceratinae which in their inner whorls (under 3 cm) are close to C. scarburgense (YOUNG & BIRD) but which are indistinguishable beyond there from C. paucicostatum LANGE.

It is noted, though, that from level 25 upwards the Cardioceratinae appear which have secondary ribs that slope increasingly forward, sometimes sharply so, as they approach the venter; these morphological changes are

PLATE 2

Ammonites from the Uzelot section; Collection I.S.T., Dijon

All photos in natural size, unless otherwise stated

1 -- Cardioceras woodhamense ArkELL var. normandiana SPATH; common specimen; bed 50, Lower Oxfordian, Mariae Zone, Scarburgense Subzone, upper part of Woodhamense horizon

2 - Cardioceras aff. praemartini SPATH; rare specimen; bed 50, age as above

3 - Cardioceras woodhamense ARKELL var. normandiana SPATH; common specimen (m?); bed 50, age as above

4 --- Cardioceras woodhamense ARKELL; bed 50, age as above

5 - Cardioceras woodhamense ARKELL; thick specimen; bed 50, age as above

- 6 --- Taramelliceras gr. dupasquieri (DE LORIOL); bed 50, age as above
- 7 Cardioceras woodhamense ARKELL; IT 50/60; Lower Oxfordian, Mariae Zone, Praecordatum Subzone, lower part of Praemartini horizon
- 8 Cardioceras praemartini SPATH; IT 50/60, age as above
- 9 Cardioceras praemartini SPATH; specimen dose to C. woodhamense ARKELL; IT 50/60 (upper part), age as above

10 - Mirosphinctes marsyas (Bukowski); IT 50/60 (upper part), age as above

 11a-11b — Cardioceras praemartini SPATH; rare specimen, with very thin ribs (natural size and taken ×2); IT 50/60, age as above
 12 — Cardioceras cf. praemartini SPATH; bed 60; Lower Oxfordian, Mariae Zone, Praecordatum Subzone, boundary Praemartini/Alphacordatum horizon

13 — Creniceras renggeri OPFEL; IT 60/70; Lower Oxfordian, Mariae Zone, Praecordatum Subzone, lower part of Alphacordatum horizon; taken ×2

14 — Cardioceras cf. praemartini SPATH; in SPATH (1939, Pl. 7, Fig. 2); IT 60/70; Lower Oxfordian, Mariae Zone, Praecordatum Subzone, Tower part of Alphacordatum horizon

15 — Cardioceras cf. praemartini SPATH; IT 70/80; Lower Oxfordian, Mariae Zone, Praecordatum Subzone, lower part of Alphacordatum horizon

16 - Cardioceras aff. suessiforme Spath; in Lebert & Marchand (1982, Pl. 1, Fig. 11); IT 70/80, age as above

17 - Cardioceras aff. alphacordatum SPATH; IT 70/80, age as above

18 - Cardioceras suessiforme SPATH; in LEBERT & MARCHAND (1982, Pl. 1, Fig. 11), age as above

- 19 Mirosphinctes kobyi (DE LORIOL); IT 70/80, age as above
- 20 Euaspidoceras armatum (DE LORIOL); IT 70/80, age as above

concomitant with the massive arrival of the Taramelliceratinae. It is therefore likely that a change in environment occurred at this time (deepening?).

Bed 30: Ammonites are scarce at this level.

Interval IT 30-40

This thin band has provided numerous pyritic ammonites, some of which are large in size. The faunal composition, based on 131 individuals is as follows: Cardioceratinae (53.4%), Hecticoceratinae (18.3%), Taramelliceratinae (*Taramelliceras* 13%, *Creniceras* 2.3%) for the three main groups. The Perisphinctidae (3.1%) and Aspidoceratidae (genus *Euaspidoceras* 4.6%) are also found. From this level onwards, the genus *Mirosphinctes* becomes constant (5.3%).

The Cardioceratinae are close to those of levels 25/27 even though individuals with sometimes markedly forward bending secondaries seem more abundant. This population is still to be thought of as characteristic of the Scarburgense horizon.

Bed 40: Ammonites are scarce at this level.

Interval IT 40-50

This marl interval has yielded numerous ammonites (N = 838), some of which were found, with certainly, either below the *Thurmanella* bed located 110 cm from bed 40 (IT 40-50 < with N=47) or above it (IT 40-50 > with N=114). In both instances, the fauna is dominated by the Cardioceratinae (31.9% and 33.3%). But it is worthwhile noting that the upper fauna is close, in terms of quantity, to that of bed 50: fewer Hecticoceratinae, *Mirosphinctes* and *Creniceras*, more Perisphinctidae and Taramelliceratinae. It should be noted that the gcnus *Euaspidoceras* is rare at this level while *Peltoceratoides* is completely absent.

In this population only the Cardioceratinae provide data on the age of the level. Compared with C. scarburgense (YOUNG & BIRD) they feature the following traits: (i) a more triangular overall cross-section; (ii) slightly swollen secondary rib endings, giving the venter, seen in profile, a slightly beaded appearance; (iii) ribs which sometimes slope forward on the venter but that never taper.

It should further be noted that the thick individuals cannot be distinguished from the underlyig thick individuals, and that the rare individuals of over 40 mm diameter do not show signs of revertion to a more ancient morphology.

This population has all the characteristics of the species C. woodhamense as ARKELL (1938) described it at Woodham and which characterizes the woodhamense horizon. Compared with the fauna of the overlying level, this fauna is located at the base of the horizon.

Bed 50

The ammonite fauna of this bed is characterized by the size of the ammmonites which does not exceed 80 mm which is exceptional in pyritic fossil clays. The fauna (N=158) is accompanied by sparse *Thurmanella* and rare belemnites. It is largely dominated by the Taramelliceratinae (49.4%) and Cardioceratinae (33.5%), with the other groups only accounting 17.1% of individuals: the Hecticoceratinae (5.7%), Perisphinctinae (4.4%), Euaspidoceratinae (3.8%) and Peltoceratinae (1.3%). The genera *Mirosphinctes* (0.6%) and *Creniceras* (1.3%) do occur, but are rare.

The Cardioceratinae are characterized by their great intraspecific variability. The individuals which make up the ancient pole of the population have fairly coarse ribbing which slopes little as it approaches the venter; however, the keel is always crenulated, or beaded, unlike *C. scarburgense* (YOUNG & BIRD), as the ends of the secondary ribs tend to be raised as they near the ventral axis. There is a further difference with *C. scarburgense* (YOUNG & BIRD): it can be observed that beyond 5-6 cm in diameter, the "woodhamense" morphology of inner whorls persists. The individuals that form the evolved pole of the population are rarer: they are always narrow in cross-section and have clearly finer and more proverse ribbing; the secondary ribs are slender and straighten as they approach the venter where they end in a clear swelling. This morphologic pattern obviously heralds that of the species *C. praemartini* SPATH. The absence of even rudimentary tubercles on the primary ribs is noted.

This population should still be considered to belong to the species C. woodhamense Arkell of which it represents an evolved population.

The Taramelliceratinae are characterized by seemingly little intraspecific variability which is arranged around *T. richei* DE LORIOL.

The Hecticoceratinae are not common and are arranged around *H. kautzschi* NOETLING *in* GYGI. The Euaspidoceratinae correspond to *E.* aff. subbabeanum SINTZOW and *E. babeanum* (D'ORBIGNY). The only *Mirosphinctes* collected is *M. frickensis* MOESCH; the two *Creniceras* correspond to *C.* aff. renggeri OPPEL.

By its fauna, bed 50 seems to represent the top half of the Woodhamense horizon (top of the Scarburgense Subzone).

Interval IT 50-60

The fauna, whether above or below the *Thurmanella* level, is pyritic and small in size. Quantitative analysis shows that the lower fauna (N=113) is richer in the Hecticoceratinae (44.3% as against 29.7%) than the upper one

(N=165) but that it is poor in the Cardioceratinae (43.4% versus 60%); the remaining fauna making up 12.3% and 10.3% of individuals. The sudden scarcity of the Taramelliceratinae (1.8% and 2.4%) compared with bed 50 should be noted. As quantitative analysis does not allow the two sets of fauna to be told apart, these will be considered as one and the same population.

The Cardioceratinae stand out from those of bed 50 in several points: (i) the evolved pole is represented by a far greater number of individuals (one third of the population); (ii) individuals with very fine and highly proverse ribs appear from 15 mm diameter onwards; (iii) rare individuals with clearly more quadrangular cross-section occur, which implies more marked ventral shouldering and a better individualized keel. The set of characters means that the population of level *IT* 50-60 should be considered to belong to the species *C. praemartini* SPATH which characterizes the Praemartini horizon, the first horizon of the Praecordatum Subzone.

Among the Hecticoceratine, most individuals up to 20 mm in diameter are smooth as with *H. bonarellii* DE LORIOL. Some individuals are found with clearly marked ribs near the umbilical edge but which are virtually smooth on the top half of the flanks (*H. chatillonense* DE LORIOL); the species *H. kautzschi* NOET-LING *in* GYGI is rare. The absence of individuals resembling *H. socini* NOETLING *in* GYGI, which always occur at this level in south-eastern France, is to be noted.

The other typological species collected are: Euaspidoceras perisphinctoides SINTZOW, E. armatum DE LORIOL, Mirosphinctes bonjouri DE LORIOL, M. kobyi DE LORIOL, M. marsyas BUKOWSKI, Taramelliceras richei DE LORIOL, and Creniceras renggeri OPPEL.

Bed 60

This bed has not yielded abundant ammonite fauna (N=28): the Cardioceratinae largely dominate (67.8%) the Hecticoceratinae (10.9%) and the remainder of the fauna which is highly diverse despite the low sample numbers.

Among the Cardioceratinae, it can be seen that several individuals have a clearly quadrangular cross-section, due to marked shouldering around the top quarter of the flanks, and that fine-ribbed varieties seem infrequent. This population is therefore to be grouped with the species *C. praemartini* SPATH.

The associated fauna seems to be similar to that of the level IT 50-60.

Interval IT 60-70

Ammonite fauna is not abundant (N=71) and is dominated by the Cardioceratinae (41.1%) and Hecticoceratinae (33.8%); the Taramelliceratinae (genus *Taramelliceras* 5.6% and *Creniceras* 2.8%) are relatively well represented. This level is distinctive in the absence of the Perisphinctidae and Aspidoceratidae and the relative abundance of the genus *Mirosphinctes* (12.7%).

The Cardioceratinae have numerous similarities with those of the level IT 50-60, although the following differences can be noted: (i) individuals with thin, strongly forward sweeping ribs now make up the majority of the population; (ii) several individuals have a clearly platycone shell which leads to a better individualized keel because of the more marked flattening of the venter.

This population has obvious affinities with that of bed 60 but includes a greater number of "evolved" morphologies. Despite the absence of individuals with small lateral tubercles, the fauna is considered to belong already (with some doubt) to the species *C. alphacordatum* SPATH and could characterize the base of the Alphacordatum horizon.

The other "typological" species collected are: Euaspidoceras billodensis DE LORIOL, E. armatum DE LORIOL, Mirosphinctes frickensis MOESCH, M. kobyi DE LORIOL, Taramelliceras gr. episcopalis DE LORIOL, Taramelliceras richei DE LORIOL, and Creniceras renggeri OPPEL.

Bed 70: This level is almost azoic.

Interval IT 70-80

This interval has yielded an abundant pyritic ammonite fauna (N=356) which is very largely dominated by the Cardioceratinae (61.2%) and Hecticoceratinae (25.8%). The remainder of the fauna is made up of the Perisphinctidae (3.7%), the genera *Mirosphinctes* (6.8%), *Euaspidoceras* (1.4%) and *Creniceras* (1.1%). It should be noted that a lot of euaspidoceratids are as molds badly preserved and not counted here. The genera *Peltoceratoides* and *Taramelliceras* are absent.

The Cardioceratinae have many similarities with the population of the level IT 60-70 although there are several, sometimes subtle, differences to be observed: (i) the appearance of a very clearly quadrangular cross-section in some individuals; (ii) the appearance of a slight tendency to tubercles occurring on the primary ribs in a few individuals; (iii) the existence of a clearly individualized keel in a good number of specimens.

This population, which is original in its variability, is to be grouped with the species C. alphacordatum SPATH (appearance of individuals with tubercles) and could still characterize the base of the Alphacordatum horizon.

As for the accompanying fauna, it is observed that species like H. kautzschi NOETLING in GYGI still persist but that on the whole the Hecticoceratinae of this level tend to have ornamentation that is above all marked in the top half of the flanks and a more abrupt umbilical wall. The genus *Euaspidoceras* is still represented by *E. billodensis* DE LORIOL and *E. armatum* DE LORIOL, and *Mirosphinctes* by *M. bonjouri* DE LORIOL.

Bed 80

Ammonite fauna is not very abundant (N=14) and yielded seven Cardioceratinae which bear strong resemblance to the Cardioceratinae described by SASONOV as C. aff. suessiforme SPATH; among these forms one individual has clear tubercles as frequently occurs from the Alphacordatum horizon onwards. This small population indicates rather the Alphacordatum horizon than the base of the Praecordatum horizon through the absence of "praecordatum" morphology as described by MAIRE.

Interval IT 80-90

This level is exposed over about 1 m and is mostly highly distorted by pedogenesis. The rare ammonites collected are difficult to identify.

CONCLUSIONS

The new sections opened up in the Upper Callovian and Lower Oxfordian clays of the Boulonnais have yielded abundant ammonites studied bed-by-bed. The biozone pattern put forward in by FORTWENGLER & MARCHAND (1994) from samples collected *in situ* in the basin of south-eastern France and in Scotland (Isle of Skye) can be retraced.

These new sections have also provided some new recognitions. The gap of the Elisabethae horizon in the Boulonnais, as elsewhere on the NW European platform, but not in south-eastern France, reinforces the hypothesis of a lowstand on the Callovian/Oxfordian boundary.

The occurrence of fairly large ammonites in some more carbonate beds provides better understanding of the ontogeny of the Cardioceratinae of the Mariae Zone which is still poorly known because of the scarity of large specimens collected *in situ* at this level. These data confirm that the evolution of the subfamily have really occurred by paedomorphosis.

The study of faunal substitutions confirms that the genus *Peltoceratoides* is abundant at the base of the Scarburgense horizon, but absent or very scarce thereafter (until the Praecordatum horizon). This survey also shows that the species *Creniceras renggeri* OPPEL appears later on, at the top of the Scarburgense horizon, before more or less disappearing at the top of the Woodhamense horizon, and that the history of *Creniceras* is often separate from that of the Taramelliceratinae.

The study of ammonite spectra shows that quantitative changes do seem to match the sequential interpretation by which the boundary between bed 20 and interval IT 20-30 (level 21) is a sequence boundary, levels IT 20-30 to IT 40-50 correspond to a transgressive interval, bed 50 may be the equivalent of

the maximum flooding surface, and interval IT 50-60 is the highstand before the start of a new sequence (or parasequence) above bed 60.

Acknowledgements

The Authors thank the Direction Départementale de l'Equipement, the Espaces Naturels Régionaux and the regional institutions for help on the motorway. Mr. A. GODON prepared the photos and Mrs. A. BUSSIÈRE the drawings.

Rue du Calvaire, PN82, 62100 Coulognes, France

(J.P. Vidier)

Rue Garde de Dieu, 26220 Dieulefit, France

(D. Fortwengler)

Centre des Sciences de la Terre, Université de Bourgogne, URA 157, 6, Bd Gabriel. 21000 Dijon, France

(D. Marchand & A. Bonnot)

REFERENCES

- ARKELL, W.J. 1938. The ammonite succession at the Woodham Brick Company's Pit, Akeman Street Station, Buckinghamshire, and its bearing on the classification of the Oxford Clay.
- BONTE, A. 1969. Le Boulonnais. Ann. Soc. Géol. Nord, 89 (1), 23-46.
 CALLOMON, J.H., DIETL, G. & NIEDERHÖFER, H.J. 1990. Field symposium in Swabia, Stuttgart/Albstadt. Callovian Working Group, Guide Book.
- DEBRAND-PASSARD, S., DELANCE, J.H., LORENZ, J. & MARCHAND, D. 1978. Le Callovien supérieur et l'Oxfordien inférieur dans les départements du Cher et de la Nièvre. Précisions stratigraphiques, paléogéographiques et paléobiogéographiques. Bull. Bur. Rech. Géol. Min., 2 (1) (4), 317-331. Orléans.
- DUTERTRE, A.P. 1924. Observations sur les terrains jurassiques supérieur dans la vallée de la Liane (Bas Boulonnais). Ann. Soc. Géol. Nord, 49 (2), 16-236.
 FORTWENGLER, D. 1989. Les "Terres noires" d'âge Callovien supérieur à Oxfordien moyen des chaînes subalpines du Su² (Diois, Baronnies, Dévoluy): nouvelles données biostratigrap-tion (Diois, Baronnies, Dévoluy): nouvelles données biostratigraphiques. C.R. Acad. Sci., 300 (2), 531-536. & MARCHAND, D. 1994 (in press). Nouvelles unités biochronologiques de la zone à Mariae
 - (Oxfordien inférieur). Geobios.
- Gygi, R.A. 1990. The Oxfordian ammonite succession near Liesberg BE and Péry BE, northern
- Switzerland. Ecl. Geol. Helv., 83 (1), 177-199. Basel. LANGE, W. 1973. Ammoniten und Ostreen (Biostratigraphie, Ökologie, Zoogeographie) des Callovium/Oxfordium Grenzbereichs im Wiehengebirge. Münster. Forsch. Geol. Paläont., 27, 1-209.
- LEBERT, Á. & MARCHAND, D. 1982. Le Callovien supérieur et l'Oxfordien inférieur de l'Orne et de la Sarthe. Nouvelles données stratigraphique, paléontologique et paléobiologique. Bull. Bur. Rech. Géol. Min., 2 (1) (4), 239-254. Orléans.
- LORIOL, P. DE. 1898. Etudes sur les Mollusques et Brachiopodes de l'Oxfordien inférieur ou zone à Ammonites renggeri du Jura Bernois. Mém. Soc. Pal. Suisse, 25, 3-115. Basel.
- 1900. Etudes sur les Mollusques et Brachiopodes de l'Oxfordien inférieur ou zone à Ammonites renggeri du Jura Lédonien. Mém. Soc. Pal. Suisse, 27, 3-196. Basel.
- MAGNIEZ, J.M, MARCHAND, D., THIERRY, J. & VADET, A. 1984. Nouvelles observations (Stratigraphie, Biostratigraphie, Paléogéographie et Paléobiogéographie) sur les sédiments affleurants du Jurassique moyen et supérieur du Bas-Boulonnais (France). C.R. Acad. Sci., 298 (2) (14), 605-608. Paris.
- MAIRE, V. 1928. Contribution à la connaissance de la faune des Marnes à Creniceras renggeri dans la Franche-Comté septentrionale. Etude sur les Oppélidés. Trav. Lab. Géol. Lyon, 12 (10), 1-60. Lyon.

- Grayloise d'Emul., 1-42.
- 1932. Etudes sur les espèces d'Ammonites de l'Oxfordien inférieur de Franche-Comté appartenant aux genres Perisphinctes, Aspidoceras, Peltoceras. Bull. Soc. Géol. France, Sér. 5, 2, 21-51. Paris. 1938a. Contribution à la connaissance des Cardioceratidés. Mém. Soc. Géol. France, 15, 34,
- 1-134. Paris.
- 1938b. Contribution à la connaissance de la faune des Marnes à "Creniceras renggeri" dans la Franche-Comté septentrionale et lédonienne. Liste générale des espèces des zones à C. praecordatum, à C. cardia, à C. cordatum. Bull. Soc. Grayloise d'Emul., 1-25.

MARCHAND, D. 1970. Les *Quenstedioceras* de la zone à Quenstedioceras lamberti en France (Etude systématique et quantitative). Thése de 3eme cycle, Université de Dijon, 18, 1-136. Dijon.

- 1979. Un nouvel horizon paléontologique: l'horizon à Paucicostatum (Oxfordien inférieur, zone à Mariae, base de la sous-zone à Scarburgense). C.R. Somm. Soc. Géol. France, 3,
- 122-124. Paris. 1986. L'évolution des Cardioceratinae d'Europe occidentale dans leur contexte paléobiogéographique (Callovien supérieur — Oxfordien moyen). Thèse Doct. Etat, Univ. Bourgogne; Dijon.
- FORTWENGLER, D., DARDEAU, G., DE GRACIANSKY, P.C. & JACQUIN, T. 1990. Les peup-lements d'ammonites du Bathonien supérieur à l'Oxfordien moyen dans les Baronnies (Bassin du Sud-Est, France): comparaisons avec la plate-forme nord-européenne. Bull. Centr. Rech. Expl. Prod., 14 (2), 465-479.

MEGNIEN, C. & MEGNIEN, F. 1980. Synthèse géo ogique du Bassin de Paris. Mém. B.R.G.M., 101, 1-466. Orléans.

- PELLAT, E. 1878. Terrain jurassique supérieu: du Bas-Boulonnais. Ann. Soc. Géol. Nord, 5, 173-181. 1880a, Réunion extraordinaire de la Société Géologique de France à Boulogne-sur-Mer. Compte rendu de l'excursion : Mont des Boucards. Bull. Soc. Géol. France, Sér. 3, 8, 574-578. Paris.
 - 1880b. Le terrain jurassique moyen et supérieur du Bas-Boulonnais. Bull. Soc. Géol. France,
- RIGAUX, E. 1889. Notice géologique sur le Bas Boulonnais. Mém. Soc. Acad. Boulogne/Mer, 14, 1-109.
- SASONOV, N.T. 1957. Couches jurassiques de la région centrale de la platforme Russe. VNIGNI; Leningrad.

SPATH, L.F. 1939. The ammonite zones of the Upper Oxford Clay of Warboys, Huntingdonshire. Geol. Survey Great Britain, 1, 82-96. TURNER, L.F. 1966. The Oxford Clay of Skye, Scalpay and Eigg. Scottish J. Geol., 2 (3), 243-256.

- Edinburgh Glasgow.
 - 1970. The ammonites of the Bukowskii subzone of the Oxfordian of Skye. Scottish J. Geol., 6 (4), 371-378. Edinburgh — Glasgow.